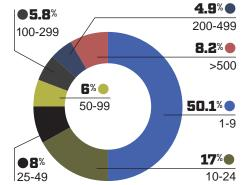


#### HOW MANY RMIS USERS DOES YOUR ORGANIZATION HAVE?

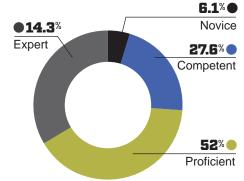


## WHAT IS YOUR ANNUAL COST OF RMIS?

(Approximate costs paid to provider)

15.5% ●	< \$10,000
10.6% 🔵	\$10,000 - \$25,000
16.0% 🔴	\$25,001 - \$50,000
21.9% ●	\$50,001 - \$100,000
18.8% 🔴	\$100,001 - \$200,000
12.7% 🌑	\$200,001 - \$500,000
4.5% 🔴	> \$500,000

### HOW WOULD YOU DESCRIBE YOURSELF AS A USER?



#### ROLE THAT BEST DESCRIBES YOU

Risk Management	<b>44</b> %
Claims	15%
Safety / Loss Engineering	9%
Insurance	8%
Executive Management	5%
Human Resources	4%
Technology	4%
<b>Operations / Business Unit</b>	2%
Finance	2%
Legal	2%

#### YEAR RMIS IMPLEMENTED

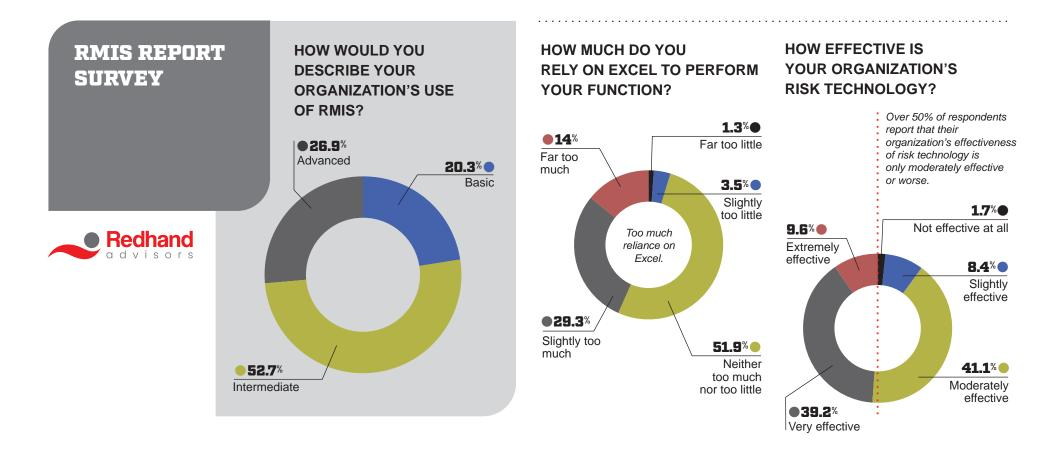
2020-2022	30
2016-2019	33
2011-2015	20
2001-2010	11
2000 or prior	6

#### **PRIMARY INDUSTRY**

	4.00
Finance and Insurance	12%
Manufacturing	10%
Government	8%
Construction and Engineering	8%
Health Care	<b>8</b> %
Retail	7%
Transportation	7%
Education	5%
Food and Beverage Services	<b>4</b> %
Real Estate	3%

## ORGANIZATION'S ANNUAL REVENUE

Less than \$500M	30
\$500 - \$999M	13
\$1 - \$4.9B	23
\$5 - \$14.9B	18
\$15B or more	17

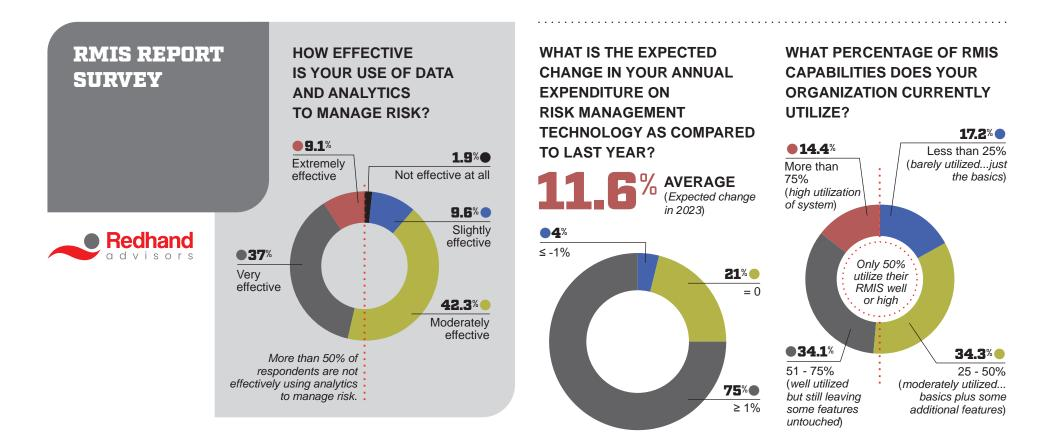


#### WHAT RESULTS HAVE YOU BEEN ABLE TO ACHIEVE WITH RMIS?

Better reporting	72.5%
Improved data accuracy	65.6%
Improved risk analysis and assessment	47.6%
Increased productivity	<b>44.6</b> %
Improved business processes	<b>41.5</b> %
Improved compliance and risk management	40.6%
Faster decision making	32.8%
Improved customer experience	30.1%
Reduced total cost of risk (TCOR)	19.5%
Breakdown silos between departments	<b>18.8</b> %
Other	7%

# WHICH OF THE FOLLOWING DO YOU MANAGE USING RISK TECHNOLOGY?

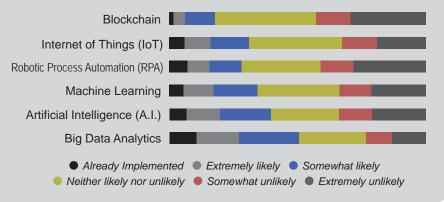
Operational Risk	<b>61.4</b> %	
Compliance	<b>46.0</b> %	
Strategic Risk	32.4%	
EH&S	<b>31.1</b> %	
Third-Party Risk	30.9%	
Internal Audit	23.3%	
Business Continuity	20.8%	
ERM	<b>19.1</b> %	
ES&G	4.3%	



#### WHAT DO YOU USE RMIS FOR?

Claims Management (accessing claims information)	85.1%
Claims Administration (self-administration of claims)	<b>65.1</b> %
Incident Entry / Management	52.3%
Insurance Renewal Data Collection	36.6%
Policy / Program Management	31.9%
Legal/Matter Management	27.6%
Exposure / Asset Management	27.2%
Environmental, Health, and Safety	26.1%
Enterprise Risk Management / Governance Risk and Compliance	21.4%
Captive / Pool Management	18.6%
Underwriting	11.1%

#### HOW LIKELY IS YOUR ORGANIZATION TO ADOPT THE FOLLOWING ADVANCED RISK TECHNOLOGIES WITHIN THE NEXT THREE YEARS?



# Risks don't have boundaries. Why should you?



Riskonnect puts all risk under one roof, so you always know exactly what you're facing.

#### **RISKONNECT SOLUTIONS**

- RMIS
- Claims Administration
- Third-Party Risk Management
- Enterprise Risk Management
- Internal Audit
- Policy Management
- Compliance
- Project Risk Management
- Business Continuity & Resilience
- Environmental, Social & Governance
- Health & Safety

